

E.T.C AUSTRALIA

Tel:+61 08 9437 1313 Fax:+61 08 9437 1103



ETC DB 24/630 Shielded Fore-Connector

Up to 24kV, 630 Amp Class



ETC DB 24/630 Shielded Fore-Connector

Electrical Characteristics:

Voltage Ratings an	d Characteristics	
Description		kV
Standard Voltage C	lass	24
Maximum Rating F	hase-to-ground	24
AC 50 Hz 1 Minute	Withstand	54
DC 15 Minute With	stand	48
BIL and Full Wave	Crest	125
20kV Partial Discha	arge	≤10pc
Current Ratings ar	nd Characteristics	
Description	Amperes	
Continuous	630A	
24 hour overload	1000	
	50,000 A rms sym	metrical
Short Time	for 0.3s 20,000 A	rms
	symmetrical for 4.	0 s

Electrical characteristics are in accordance with or exceed DIN 47636 and IEC 60502.4-1997s standards.

Main Packaging List:

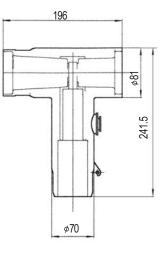
1	Shileded Fore-Connector
2	Cable Adapter
3	Compression Connector
4	Insulating Plug
5	Test Point Cap
6	Shield Cap
7	Threaded Stud

General:

The ETC DB 24/630 Shielded Fore-Connector is a shielded and insulated termination, rated 630 amps, up to 24kV, connected with underground cable ranging from 35 to 400 mm² (conductor cross section). It meets the requirements of DIN 47636 Standard.

The ETC DB 24/630 Shielded Fore-Connectors are molded using high quality peroxide-cured EPDM insulation. It is used to terminate high-voltage underground cable to switchgear, RMU and 630 amps junctions equipped with deadbreak bushings. Shielded Fore-Connectors are designed for used on solid dielectric cable (XLPE or EPR). For Piggi-Back Connections use DBS 24/630.

DIMENSION(mm)



8	Installation Instruction Sheet
9	Silicone Lubricant
10	Cleaning Paper
11	Cable Preparation Template
12	1.5mm ² Copper Grounding Wire
13	Quality Certificate



E.T.C AUSTRALIA

Tel:+61 08 9437 1313 Fax:+61 08 9437 1103



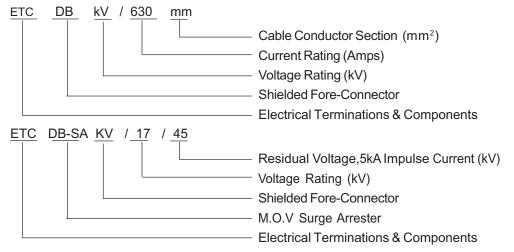
630-06

Ordering Information:

To order a 250 amps,24 kV Shielded Fore-Connector .Please refer to the CODE INFORMATION and select the appropriate Catalouge number below.

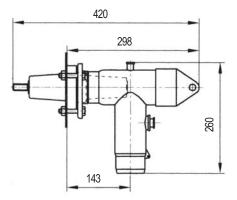
Catalogue #	Conductor Cross Section (mm2)	Current Rating (Amps)
ETC DB 24/630-35	35	630
ETC DB 24/630-50	50	630
ETC DB 24/630-70	70	630
ETC DB 24/630-95	95	630
ETC DB 24/630-120	120	630
ETC DB 24/630-150	150	630
ETC DB 24/630-185	185	630
ETC DB 24/630-240	240	630
ETC DB 24/630-300	300	630
ETC DB 24/630-400	400	630

Code Information:



Typical Arrangement:

630 amps Integal Bushing + Shielded Fore-Connector + Shielded Cap



Special Operating Tools: Ø 17mm Allen Key

More Information for cable accessories, installation instructions, technical questions. Please contact your local Electrical Terminations & Components represent ative or visit our website http://www.etcaustralia.com.au